

Coastal Delaware



Sussex County, Delaware

July 2024 Real Estate Market Statistics

Welcome to the monthly issue of *Real Estate Market Watch*. As a prospective buyer or seller, you'll find it to be an extremely useful tool. The statistical analysis contained in this publication will give you valuable market information and trends for real estate in Sussex County, Delaware.

For **Buyers**, **Real Estate Market Watch** will be a valuable tool for making an offer on a property. Having up-to-date information on selling prices of comparable homes will allow you to make the smartest offer.

For **Sellers**, **Real Estate Market Watch** will afford you the knowledge to determine the listing price for your property, allowing you to obtain the best possible sale price in the shortest amount of time.

Current Market Conditions For Sussex County, DE

as of 7/31/2024—based on sales of single-family detached homes (excluding mobile homes on leased ground) over the previous 12-month period

Total Single Family Homes on the Market as of 7/31/2024 Inventory Breakdown: Resale —56% New Const.—44%	
Total Single Family Homes Sold <i>(Last 12-months)</i>	3,815
Average Price of Homes Sold <i>(Last 12-months)</i>	\$614,015
Median Price of Homes Sold <i>(Last 12-months)</i>	\$495,000
Average Days on Market of Homes Sold <i>(Last 12-months)</i> Average Days on Market of Homes Sold <i>(Prior 12-months)</i> % Change in Average Days on Market	49

Statistics compiled from the Bright Multiple Listing Service, and may not reflect all homes on the market.

Lewes Office

16712 Kings Highway Lewes, DE 19958 302-645-6661 Rehoboth Office


37230 Rehoboth Ave. Ext. Rehoboth Beach, DE 19971 302- 227-6101

Bethany Office

33292 Coastal Highway #1 Bethany Beach, DE 19930 302-537-2616

penfedrealty.com





Just as you have a financial planner to help you invest your money, you have a knowledgeable caring network agent to help you craft a real estate asset plan that works for you and your family.

We believe that real estate can be a cornerstone of building wealth and happiness and deserves the careful attention and planning of any other life decision, from graduation, to marriage, to child-rearing, and to and through retirement. The choices you make are essentially investments in your family's and your future.

Plans provide clarity and direction. Your real estate plan should create a comfortable, affordable balance between the real estate you own today plus what you desire to own in the future. Our desire is that Your Forever Agent® and this real estate and lifetime planning guide will help you navigate changes you want to make for your real estate holdings, be better prepared for the strategic life decisions you make in the future, and to maximize the value you receive through buying and selling real estate.

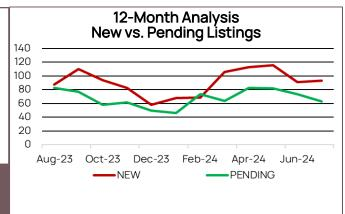
To receive a copy of the *Real Estate and Lifestyle Planning Guide* contact one of our Forever Agents[®].

Statistics Reflect Single Family Home Sales

12-Month Analysis and YTD Analysis

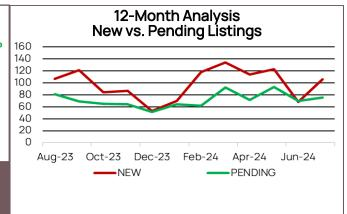
LEWES/REHOBOTH/DEWEY AREA





BETHANY/OCEAN VIEW/FENWICK AREA

DETTIAINT/OCEAIN VIEW/TEIN	MICKARLA	
Total Units Sold Last 12-months	Total Units Sold Jan-Jul YTD 2024	
Average Sales Price Last 12-months	Average Sales Price Jan-Jul YTD 2024 \$726,155 Jan-Jul YTD 2023 \$740,953	
Median Sales Price Last 12-months	Median Sales Price Jan-Jul YTD 2024 \$574,500 Jan-Jul YTD 2023 \$590,000 ▼3%	
Current Active Inventory Units Active299 Resale Homes182 New Const117 Average List Price\$809,186 Median List Price\$599,900		



ANGOLA/LONG NECK/MILLSBORO AREA

Total Units Sold Last 12-months	Total Units Sold Jan-Jul YTD 2024	12-Month Analysis New vs. Pending Listings
Average Sales Price Last 12-months\$568,384 Prior 12-months\$606,671	Average Sales Price Jan-Jul YTD 2024 \$557,500 Jan-Jul YTD 2023 \$619,062	120 100
Median Sales Price Last 12-months \$490,000 Prior 12-months \$544,000 ▼10%	Median Sales Price Jan-Jul YTD 2024 \$485,000 Jan-Jul YTD 2023\$563,178 ▼14%	40
Current Active Inventory Units Active303 Resale Homes143 New Const160 Average List Price\$582,288 Median List Price\$540,000		NEWPENDING

MILTON/HARBESON/BROADKILL BEACH AREA

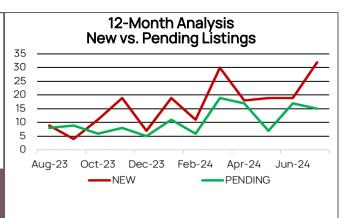
Total Units Sold Last 12-months	Total Units Sold Jan-Jul YTD 2024129 Jan-Jul YTD 2023110 ▲17%	12-Month Analysis New vs. Pending Listings
Prior 12-months	Average Sales Price Jan-Jul YTD 2024 \$485,375 Jan-Jul YTD 2023 \$497,610 ▼2%	45 40 35 30 25 20
Median Sales Price Last 12-months \$485,000 Prior 12-months\$469,500	Median Sales Price Jan-Jul YTD 2024 \$489,000 Jan-Jul YTD 2023\$495,000 ▼1%	15 10 10 10 10 10 10 10 10 10 10 10 10 10
Current Act Units Active 104 Resale Homes Average List Price\$611,410		NEW —PENDING

Statistics Reflect Single Family Home Sales

12-Month Analysis and YTD Analysis

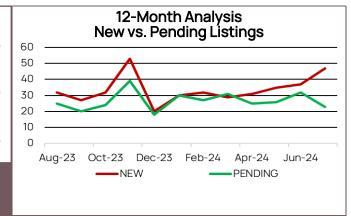
GEORGETOWN AREA





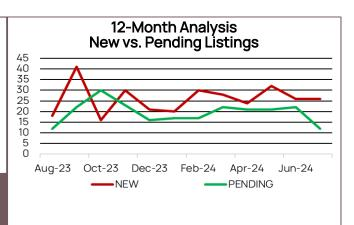
MILFORD/LINCOLN/SLAUGHTER BEACH AREA

MILFORD/LINCOLN/SLAU	GH LER BEACH AREA	
Total Units Sold Last 12-months	Total Units Sold Jan-Jul YTD 2024	
Average Sales Price Last 12-months\$387,070 Prior 12-months\$375,508	Average Sales Price Jan-Jul YTD 2024 \$389,926 Jan-Jul YTD 2023\$387,184	
Median Sales Price Last 12-months	Median Sales Price Jan-Jul YTD 2024 \$359,000 Jan-Jul YTD 2023 \$347,000	
Current Active Inventory Units Active92 Resale Homes		



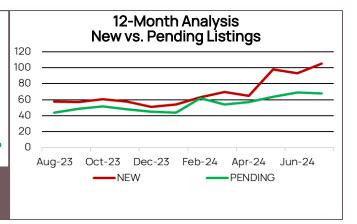
DAGSBORO/MILLSBORO AREA

Total Units Sold Last 12-months	Total Units Sold Jan-Jul YTD 2024	
Average Sales Price Last 12-months\$417,455 Prior 12-months\$385,706	Average Sales Price Jan-Jul YTD 2024 \$410,066 Jan-Jul YTD 2023 \$392,851	
Median Sales Price Last 12-months \$400,000 Prior 12-months\$379,945	Median Sales Price Jan-Jul YTD 2024 \$399,999 Jan-Jul YTD 2023 \$384,900 ▲4%	
Current Active Inventory Units Active 75 Resale Homes		



WESTERN SUSSEX COUNTY

WESTERN COOCEX COOKET		
Total Units Sold Last 12-months	Total Units Sold Jan-Jul YTD 2024	
Average Sales Price Last 12-months\$313,126 Prior 12-months\$290,390	<u>Average Sales Price</u> Jan-Jul YTD 2024 \$318,896 Jan-Jul YTD 2023 \$294,293 ▲8%	
Median Sales Price Last 12-months	Median Sales Price Jan-Jul YTD 2024 \$319,500 Jan-Jul YTD 2023 \$285,500 ▲ 12%	
Current Active Inventory Units Active179 Resale Homes132 New Const47 Average List Price\$418.002 Median List Price\$375.000		



What Is My Home Worth In Today's Market?

Are you thinking about selling and curious about the value of your home?

There are many home-valuation websites that will give you an Automated Valuation Model (AVM). These are property valuations using mathematical models combined with online property records.

Your most accurate value will be determined by a seasoned real estate professional who is familiar with your local real estate market and has actually viewed comparable homes in your market. For a proper analysis of your home, trust us to provide you with the most accurate details and analysis of your property.

Home Market Evaluation Certificate

THIS CERTIFICATE ENTITLES YOU TO A COMPLIMENTARY HOME MARKET EVALUATION BY A BERKSHIRE HATHAWAY HOMESERVICES REAL ESTATE PROFESSIONAL.

Issued by:	Berkshire Hathaway HomeServices PenFed Realty		Berkshire Hathaway HomeServices PenFed Realty	
	Name of Sales Professional		Berkshire Hathaway HomeServices Company Name	
	Phone Number	License #	Address	
	Email Address		City, State, Zip Code	

Call me and I will show you how much your property is worth in today's marketplace. It could be worth more than you think.

If your property is currently listed with a real estate broker, please disregard this offer, it is not our intention to solicit the offerings of other real estate brokers. We cooperate with them fully.

BERKSHIRE HATHAWAY HOMESERVICES

@2023 BHH Affiliates, LLC. Real Estate Brokerage Services are offered through the network member franchisees of BHH Affiliates, LLC. Most franchisees are independently owned and operated. Berkshire Hathaway HomeServices and the Berkshire Hathaway HomeServices symbol are registered service marks of Columbia Insurance Company, a Berkshire Hathaway affiliate. Information not verified or guaranteed. If your property is currently listed with a Broker, this is not intended as a solicitation. Equal Housing Opportunity.

About Berkshire Hathaway HomeServices PenFed Realty

Berkshire Hathaway HomeServices PenFed Realty is a full service real estate company ready to assist our clients with buying or selling a home and getting a mortgage. We are a wholly owned subsidiary of PenFed Credit Union with \$20B in assets, and the marketing power of a world-renowned brand, Berkshire Hathaway HomeServices. This unique combination has contributed towards our company's phenomenal growth throughout the mid-Atlantic region, earning us the recognition as one of the Top 1% of all real estate brokerages in the country.

With almost 70 offices and more than 2,000 world-class sales professionals, we offer complete service coverage in Virginia, Maryland, the District of Columbia, Delaware, Pennsylvania, West Virginia, Florida, Tennessee, Kansas and Texas. In addition, we also offer specialized client services which include Luxury CollectionSM, vacation properties, new homes, corporate relocation services and a national referral network.

penfedrealty.com